

INSTRUCTIONS

CUSTOMER SERVICE

Phone: 866-900-8800 • 8:30 am - 5:00 pm Mon - Fri CST Email: info@undercoverinfo.com

RealTruck UnderCover 59 Absolute Dr., Rogersville, MO 65742 ©RealTruck Group, Inc., 2024

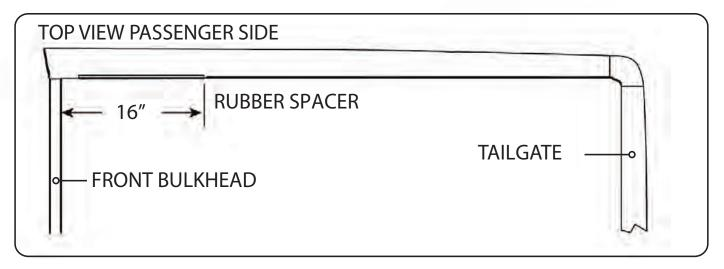




Model 1148 GMC Sierra Std/Ext/Crew Cab 6.5' Short Bed 2014-2018 & 2019 Limited Sierra

(Will not fit 2014 Sierra 2500/3500) (Will fit 2015-2019 Sierra 2500/3500)

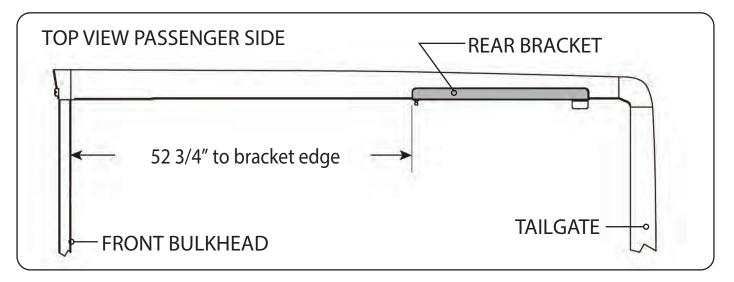
Note: The hardware kit for this truck includes 2 rubber spacers. These rubber spacers are to be placed between the plastic bed rail cap and the bed rail prior to installing the front front brackets. Attach according to the diagram below.





RE: Step 2 on the Quick Start Guide

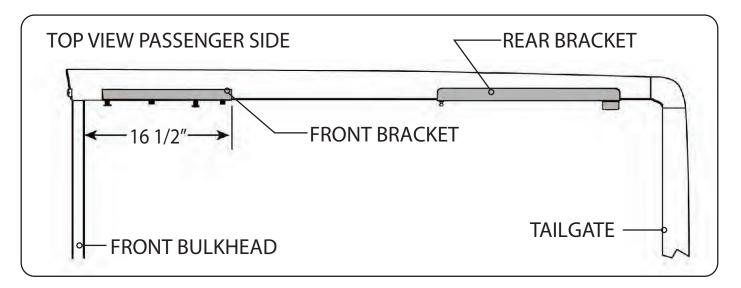
Measurement for the rear mounting bracket is 52 3/4" from the back side of the bulkhead to the front edge of the bracket.



RE: Step 3 on the Quick Start Guide

Measurement for the front mounting bracket is 16 1/2" from the back side of the bulkhead to the end of the bracket.

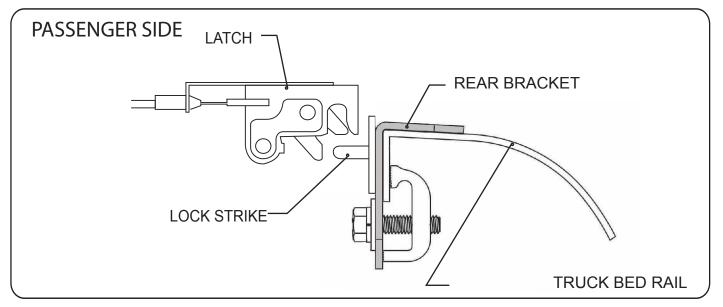
The fit of the cover to the truck bed is determined by the front mounting brackets. This measurement is a good starting point. Unfortunately not all truck beds are assembled 100% square, so some adjustments may be necessary after the cover is set on the truck.





Adjust the lock strikes up or down accordingly. With the tailgate down adjust the lock strike to allow approximately 1/8" (3mm) play in the cover up and down.

Torque to 8.5ft lbs or 100in lbs.



It may be necessary to adjust the latch side to side, to do so loosen the two latch mounting bolts, adjust latch and tighten.

Torque to 8.5ft lbs or 100in lbs.

