

INSTALLATION INSTRUCTIONS

CUSTOMER SERVICE

Phone: 866-900-8800 • 8:30 am - 5:00 pm Mon - Fri CST Email: info@undercoverinfo.com





Model 2178 Ford Super Duty Ext/ Crew 6.8' Short Bed 2017-2022

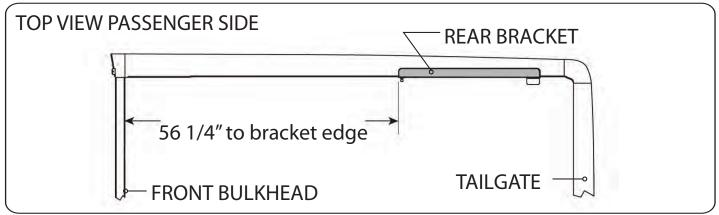


Note: This Cover will work with or without a tailgate step.

RE: Step 2 on the Quick Start Guide

Measurement for the rear mounting bracket is 56 1/4" from the back side of the bulkhead to the front edge of the bracket.





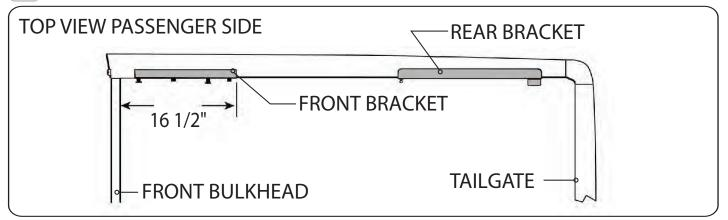
RE: Step 3 on the Quick Start Guide

Measurement for the front mounting is 16 1/2 " from the back side of the bulkhead to the end of the bracket.

The fit of the cover to the truck bed is determined by the front mounting brackets. This measurement is a good starting point. Unfortunately not all truck beds are assembled 100% square, so some adjustments may be necessary after the cover is set on the truck.

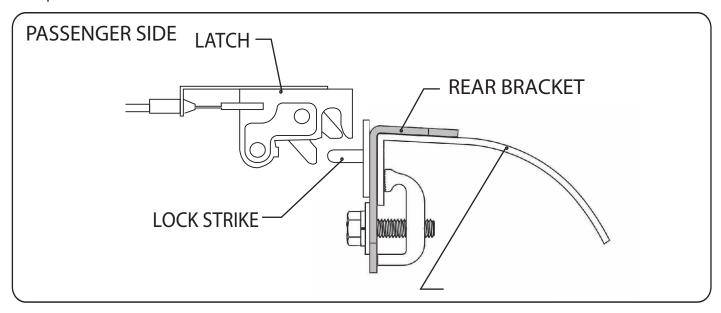


Warning! Use only the rear two holes for clamps on the front bracket.



Adjust the lock strikes up or down accordingly. With the tailgate down adjust the lock strike to allow approximately 1/8" (3mm) play in the cover up and down.

Torque to 8.5ft lbs or 100in lbs.



It may be necessary to adjust the latch side to side, to do so loosen the two latch mounting bolts, adjust latch and tighten.

Torque to 8.5ft lbs or 100in lbs.

